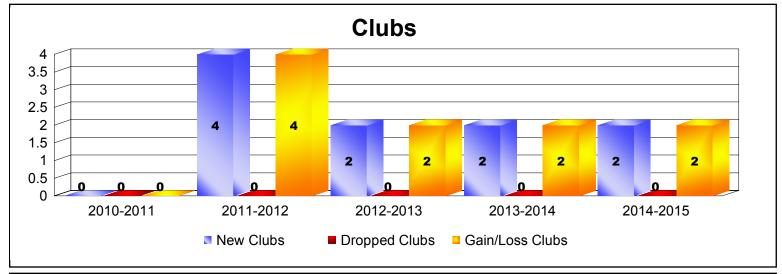
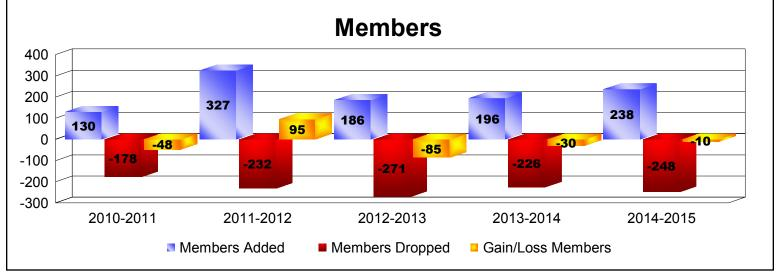
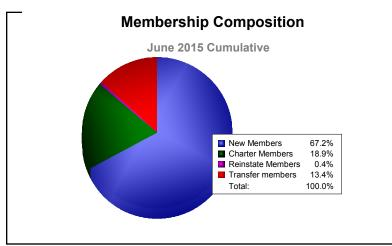
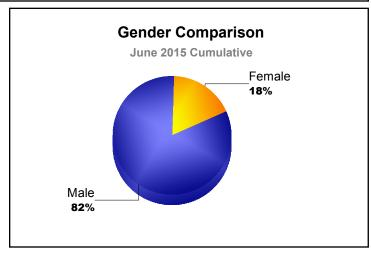
District 108IB1 As of June 2015 Cumulative

Year	New Clubs	Dropped Clubs	Gain/ Loss Clubs	New Members	Charter Members	Reinstate Members	Transfer Members	Total Member Added	Total Members Dropped	Gain/ Loss Members
2010-2011	0	0	0	116	0	8	6	130	-178	-48
2011-2012	4	0	4	179	109	30	9	327	-232	95
2012-2013	2	0	2	126	45	9	6	186	-271	-85
2013-2014	2	0	2	131	42	2	21	196	-226	-30
2014-2015	2	0	2	160	45	1	32	238	-248	-10
Average	2	0	2	142	48	10	15	215	-231	-16









MBR0065 Page 1 of 1 7/23/2015 9:08:50AM